
25 October 1957 Volume 126, Number 3278

| Editorial | Meeting the Challenge | 803 |
|------------------------|---|-------------|
| Articles | Ultraviolet Television Color-Translating Microscope: V. K. Zworykin and F. L. Hatke | 805 |
| | The Maser: W. H. Culver | 810 |
| | Finding Chemical Records by Digital Computers: L. C. Ray and R. A. Kirsch | 814 |
| | Electronically Controlled Respirator: R. Batson et al | 819 |
| | Integrating Device for Use with Potentiometers: W. K. Hall, G. Sill, C. L. Wolfe | 821 |
| | Automatic Particle and Bacterial Colony Counter: H. P. Mansberg | 823 |
| | Servo Control of General Anesthesia: J. W. Bellville and G. M. Attura | 827 |
| | Glass Electrode for Measuring Sodium Ion: G. Eisenman, D. O. Rudin, J. U. Casby | 831 |
| News of Science | News Articles and Briefs; Scientists in the News; Recent Deaths | 834 |
| Reports | Preserving Fluorescein Isocyanate for Simplified Preparation of Fluorescent Antibody: M. Goldman and R. K. Carver | 839 |
| | Mortality of Aquatic Insects and Fishes Caused by Use of Latex Tubing in Experimental Apparatus: J. W. DeWitt | 840 |
| | Synthesis of "On-Off" and "Off" Responses in a Visual-Neural System: F. Ratliff and C. G. Mueller | 840 |
| | Spectrophotometry in the Far Ultraviolet: M. V. Buell and R. E. Hansen | 842 |
| | Cultivation of Adult Mouse Mammary Gland in Hormone-Enriched Synthetic Medium: J. J. Elias | 842 |
| | Controlling Growth of Test Bacteria for Antibiotic Assays through Anaerobiosis: F. V. Kosikowski | 844 |
| | Growth Chamber with Light of Solar Intensity: R. B. Platt | 845 |
| Book Reviews | The Detection and Measurement of Infra-Red Radiation; Traité de Microscopie; Corrosion and Wear Handbook for Water Cooled Reactors; Dictionary of Microbiology; The Modern Researcher; A History of Luminescence from the Earliest Times until 1900; Concepts of Force; New Books | 846 |
| Meetings and Societies | Humanist and Ethical Union; Meeting Notes; Forthcoming Events | 8 49 |
| | Letters | 8 56 |
| | Equipment News | 858 |
| | Index of Advertised Products | 862 |
| | Index of Advertisers | 890 |
| | | |



Before you "marry" ANY microscope...

check these important features, bearing in mind that your day-after-day relationship will probably endure for years . . . for life, if you choose Bausch & Lomb.

EASIEST TO MANIPULATE!

Controls are conveniently grouped in easy "straight-line" order . . . relaxed handat-rest position.

100% ILLUMINATION

. . . for direct visual observation, photomicrography or micro-projection. Fast, easy interchange of binocular and monocular bodies—for *full* light transmittance.

MOST PRECISE FOCUS!

Dynoptic ball-and-roller bearing design achieves—and *holds*—razor's edge focus. Specimen remains in focus during orientation.

STANDARD FUNCTIONAL DESIGN

Internationally accepted operation for optical and mechanical efficiency.



BAUSCH & LOMB

Dynoptic

LABORATORY MICROSCOPES

| À | Check this coupon, too, for further |
|---|--|
| | vital statistics on your lifetime com- |
| | panion in scientific achievement |

BAUSCH & LOMB OPTICAL CO. 64222 St. Paul St., Rochester 2, N. Y.

- ☐ Please send me informative data on the complete line of B&L Laboratory Microscopes.
- ☐ Please arrange a demonstration at my convenience.

NAME.....

ADDRESS.....

CITY..... ZONE.... STATE.....

story of historical reports on the glowing of cats' eyes, the light of the warrior's eyes during battle, Aristotle's observations on light which appears when the eyeball is pressed, and so forth. The first recorded explanations of the phosphorescence of the sea, wood, and flesh are ingenious and fantastic when compared with contemporary beliefs. It is surprising how frequently luminescence stimulated the great men of all branches of science, and, as Newton Harvey points out, the "history of luminescence is a guide to the history of science in general." It might also be said that men of literature were influenced by luminescence: for example, Dante, in the Inferno ("Fire-flies innum'rous spangling o'er the vale") or Shakespeare, in Pericles (1609) ("Like a glow-worm in the night the which hath fire in darkness, none in light.")

Harvey, who has spent more than 40 years in the study of luminescence, has provided us with a very readable and detailed history of a subject which is fast becoming the universal method of illumination and communication.

W. D. McElroy

Johns Hopkins University

Concepts of Force. A Study in the Foundations of Dynamics. Max Jammer. Harvard University Press, Cambridge, Mass., 1957. viii + 269 pp. \$5.50.

Physical theories operate with concepts which, though free creations of the human mind in their strict logical character, are usually found to have their roots in human experience extending over long periods of time. Hence, critical examination of them is a peculiar combination of historical and methodological research. This is particularly true of the concepts of mechanics, the oldest of physical theories. The attitude of scientists toward these has undergone great changes from the days of Greek science to our own. It is the purpose of the author of Concepts of Force to trace the development of the idea of force from its meaning in ancient physics to that in 20th-century science.

The story is a long and complicated one, demanding great skill on the part of the writer in the choice of the relevant elements in an enormous body of more or less obscure material. He has to search for the origin of the idea in the groping attempts of our ancestors to give an explanation for motion in general, based on the analogy with human exertion and activity represented in such terms as effort, force, power, work. He must then proceed to note how these ideas were refined by abstract thinkers, given quantitative status, and made useful for the

solution of practical problems. Finally he has to show how, in the process of refinement, the concept of force reaches the stage where it can be eliminated from the logical structure of the theory without hampering the deductions of the latter and becomes a mere heuristic device whose precise philosophical meaning no longer has significance.

The author has obviously studied the literature with great thoroughness. Historians will approve his dependence, in most cases, on original rather than secondary sources. His interpretations are carefully made, though he is candid in admitting the ever-present difficulty of really understanding what ancient writers on mechanics meant by what they said. This problem makes the history of science an involved and uncertain discipline, though perhaps only a few degrees more so than history in general. Twothirds of the book is devoted to the history of the force idea, from Galileo to modern times. There is a particularly good discussion of the problem of the possible influence of theological ideas on Newton's concept and of the converse problem of the influence of his mechanics on theological thought in the 18th century. Probably not enough attention is paid to Newton's third law, which has had such an enormous influence on the development of modern physics through the conservation theorems.

I am glad to see adequate justice done to the ingenious ideas of Boscovich (1745), with his point centers of force. Moreover, there is an excellent presentation of the famous controversy between the followers of Descartes and of Leibnitz on the "true" measure of the effect of a force. Through the careful critiques of Hertz, Mach, and Poincaré, the logical status of force in modern physics has been completely clarified, though the melancholy fact remains that many writers of elementary textbooks are still not aware of this. It is to be hoped that the publication of books like that of Jammer will help to rectify this situation.

R. B. LINDSAY

Brown University

New Books

The Shakespearean Ciphers Examined. An analysis of cryptographic systems used as evidence that some author other than William Shakespeare wrote the plays commonly attributed to him. William F. Friedman and Elizabeth S. Friedman. Cambridge University Press, London, 1957. 320 pp. \$5.

Marysvale, Utah, Uranium Area. Geology, volcanic relations, and hydrothermal alteration. Special Paper 64. Paul F. Kerr, Gerlad P. Brophy, Harry M. Dahl, Jack Green, Louis E. Woolard. Geological Society of America, New York, 1957. 212 pp.

Angular Momentum in Quantum Mechanics. A. R. Edmonds. Princeton University Press, Princeton, N.J., 1957. 154 pp. \$3.75.

Synthesis of Passive Networks. Theory and methods appropriate to the realization and approximation problems. Ernst A. Guillemin. Wiley, New York; Chapman & Hall, London, 1957. 759 pp. \$15.

Quantitative Inorganic Analysis. G. Charlot and Denise Bezier. Translated by R. C. Murray. Methuen, London; Wiley, New York, 1957. 701 pp. \$15.

The Visual Pigments. H. J. A. Dartnall. Methuen, London; Wiley, New York, 1957. 223 pp. \$6.

An Encyclopaedia of Annual and Biennial Garden Plants. Faber & Faber, London, 1957 (order from Macmillan, New York 11). 488 pp. \$12.50.

The Faunal Connections between Europe and North America. Carl H. Lindroth. Wiley, New York; Almquist & Wiksell, Stockholm, 1957. 344 pp. \$15.

Bacterial Fermentations. H. A. Barker. Wiley, New York; Chapman & Hall, London, 1956. 102 pp. \$3.

A Classified Bibliography of Gerontology and Geriatrics. Supplement 1, 1949–1955. Nathan W. Shock. Stanford University Press, Stanford, Calif., 1957. 553 pp. \$15.

Nomina Anatomica. Fr. Kopsch. Thieme, Stuttgart, Germany, 1957. 166 pp. \$1.55.

For Future Doctors. Alan Gregg. University of Chicago Press, Chicago, 1957. 174 pp. \$3.50.

Science in Australian Primary Schools. C. D. Hardie. Melbourne University Press, Carlton, N.3, Victoria, 1957 (order from Cambridge University Press, New York). 90 pp. \$3.75.

Advances in Radiobiology. Proceedings of the Fifth International Conference on Radiobiology held in Stockholm on 15-19 Aug. 1956. George Carl de Hevesy, Arne Gunnar Forssberg, John D. Abbatt. Oliver & Boyd, Edinburgh, Scotland, 1957. 519 pp. 77s. 6d.

Dawn in Arctic Alaska. Diamond Jenness. University of Minnesota Press, Minneapolis, 1957. 222 pp. \$4.75.

Chemistry for the Laboratory. Alfred B. Garrett, Joseph F. Haskins, Thor R. Rubin, Frank H. Verhoek. Ginn, Boston, ed. 2, 1957. 423 pp. \$4.25.

Language: An Enquiry into Its Meaning and Function. Ruth Nanda Anshen, Ed. Harper, New York, 1957. 384 pp. \$6.

Religion without Revelation. Julian Huxley. Harper, New York, 1957. 252 pp. \$4.

pp. \$4.

The Divine Quest in Music. R. W. S.


Mendl. Philosophical Library, New York,
1957. 265 pp. \$7.50.

Handbook of Chemical Data. F. W. Atack, Ed. Reinhold, New York, 1957. 629 pp. \$6.75.

The Carbohydrates. Chemistry, biochemistry, physiology. Ward Pigman, Ed. Academic Press, New York, 1957. 919 pp. \$20

Conservation. An American story of conflict and accomplishment. David Cushman Coyle. Rutgers University Press, New Brunswick, N.J., 1957. 296 pp. \$5.

EC401 ELECTROPHORESIS APPARATUS



For either PAPER or STARCH ELECTROPHORESIS

Three separate cells in one.

Write for complete information.

E-C APPARATUS COMPANY 538 WALNUT LANE, SWARTHMORE, PENNA.



Cut Your GLASS TUBING, BOTTLES, JARS with the Welch HOT-WIRE CUTTER Obtain NEAT, QUICK, CLEAN, STRAIGHT BREAKS

- Cuts Pyrex Brand Glass or Soft Glass
- Adjustable heating current
- Step-by-step instructions on top
- Wire is readily replaceable, extra wires included


Glass tubing, bottles, or jars up to 3 inches in diameter can be cut neatly and quickly with this cutter. Soft glass, Pyrex-brand glass, or other hardglass tubes can be cut with equal ease. The article is first encircled with a scratch made by a cutter wheel conveniently mounted on the side of the transformer, the scratch is heated by contact with the hot wire, and then cooled quickly by applying water or by blowing on it. No other equipment is required. The cutting wire is supported on two insulated posts and is heated by current from a 12-volt transformer serving as the base. No. 24 (B & S gauge) nichrome wire is used and is easily replaced. Three extra wires are included. By means of an adjustment on the transformer, the current can be controlled to give the optimum heat for whatever type glass may be used. An instruction plate is mounted near this control. The unit operates on 115 volts, 50 or 60 cycle A.C. Overall dimensions are $6 \times 4\frac{1}{2} \times 9$ inches high.

W. M. WELCH SCIENTIFIC COMPANY

DIVISION OF W. M. WELCH MANUFACTURING COMPANY

- ESTABLISHED 1880-

1515 Sedgwick Street, Dept. E Chicago 10, Illinois, U. S. A.
Manufacturers of Scientific Instruments and Laboratory Apparatus



No. 5210

Each, \$29.50



NON-TOXIC for Tissue Culture 7X o-matic Features:

- Low pH
- Excellent Wetting and Penetrating Features
- Instant and Complete Solubility
- Economical to Use
- Low Foaming (140° to 160° F)

Will Not Interfere with the Operation of Equipment



7X o-matic is Packed

in 1-gallon bottles, 5-gallon containers, 15 and 30-gallon drums.



Still the most popular concentrated Liquid cleaner for hand washing of laboratory glassware, instruments and equipment.

DISPOSO-TRAY

Disposable Plastic Trays

Serve the same purpose as test tubes and culture tubes, yet cost

and culture tubes, yet cost so little, you can use them only once and dispose of them!



- Saves Space
- Eliminates washing of test tubes
- For assaying virus and many other tests

Dealers Coast to Coast


Write for Complete Information

LINBRO CHEMICAL CO.
681 DIXWELL AVE., NEW HAVEN 11, CONN.

TEMPERATURE CONTROLLED WATER BATH SHAKER

Model 2156

RESEARCH SPECIALTIES CO. presents its Model 2156 Water Bath Shaker, a variable speed reciprocating mechanism with a thermostatically controlled heated water bath. Engineered to provide many years of reliable, efficient, trouble-free service, the Water Bath Shaker was designed especially for use in the biological laboratory.



Standard interchangeable trays are provided in several styles to accommodate different sizes of flasks in the reciprocating rack. Racks are easily removable and are adjustable.

- NEW DESIGN
- RELIABLE
- ADJUSTABLE
- EFFICIENT SERVICE
- LOW MAINTENANCE
- UNIFORM
 TEMPERATURE

WRITE FOR BULLETIN 2156

RESEARCH SPECIALTIES CO.


2005 Hopkins St.

Berkeley 7, Calif.

FASTER PERFORMANCE

without "speed-up" with the

KERN LK 30 MICRO-ELECTROPHORESIS APPARATUS



CELL provides electrophoretic analysis of two micro samples in only ONE hour (original cell, one sample in 1-1/2 hr.)

• The new SIMULTANEOUS

- The new CURVE PLOTTER CP-5 simplifies and greatly accelerates the plotting of component percentages
- The new, small DIALYSIS VESSEL dialyzes 1 ml. of solution in 1 hour (serviceable wherever micro samples must be dialyzed)

Simultaneous Cell for KERN LK-30



Improved KERN FULL-CIRCLE POLARIMETER

- · Newly designed instrument cabinet
- · Trough revised to take standard tubes

-but . . . No change in price

Write today for details to:

KERN COMPANY

7 Beekman Street

New York 38, N. Y.

Specify



. . . the only complete line

of microbiological reagents and media

Culture Media
Microbiological Assay Media
Tissue Culture and Virus Media
Serological Reagents Antisera
Diagnostic Reagents
Sensitivity Disks Unidisks
Peptones Hydrolysates Amino Acids
Enzymes Enrichments Dyes Indicators
Carbohydrates Biochemicals

60 years' experience
in the preparation of Difco products assures
UNIFORMITY STABILITY ECONOMY

Complete Stocks Fast Service 24-hour Shipment

Difco Manual and other descriptive literature available on request


DIFCO LABORATORIES
DETROIT 1, MICHIGAN



MLW IMPROVED ALOE

ELECTRIC MICROTOME KNIFE SHARPENER

FOR A KEENER EDGE IN LESS TIME



Less effort, too, in getting the keen, uniform edge you want. This new improved sharpener has heavy duty "T" guide holder that supports knife over the full length up to 13 inches, greatly simplifying operation. Holder is adjustable for differences of bevel required by various knives.

Special alloy honing wheel is powered by unusually quiet split phase $\frac{1}{4}$ h. p. motor. Entire mechanism is enclosed in attractive gray finish rubber-footed metal housing with aluminum platform. Overall dimensions: $13\frac{1}{2}$ " x 11" x 9". Operates on 115 volts A. C.

For additional information, request Bulletin 20-105.



BEFORE SHARPENING note ragged knife edge.



FIRST HONING removes nicks and rough spots after only a few strokes on honing wheel.



COMPLETE HONING gives fine edge but a fine wire or burr mars its keenness.



AFTER STROPPING cutting edge is smooth and even; uniformly sharp.

IMPROVED STROP ASSEMBLY Standard equipment with the sharpener

Strop removes small wire or burr left by sharpening. Puts final fine edge on knife. Assembly consists of high quality horse-hide strop and linen finishing strop mounted on heavy metal frame equipped with thumb screws for adjusting tension.

60040—Aloe Electric Microtome Knife Sharpener, improved model as described, with adjustable strop assembly, 3 sticks assorted abrasive paste, one can of abrasive powder, one can of special solvent, cord and plug. Each \$295.00

aloe scientific

DIVISION OF A. S. ALOE COMPANY

5655 KINGSBURY, ST. LOUIS 12, MO.

14 DIVISIONS COAST TO COAST