SCIENCE

Vol. LXI

MAY 8, 1925

No. 1584

CONTENTS

| The Wistar Institute of Anatomy and Biology: | |
|---|-------------|
| The Institute and its Advisory Board: Dr. Milmon | |
| J. Greenman | 473 |
| Research at the Wistar Institute: Professor | |
| HENRY H. DONALDSON | 4 80 |
| Scientific Events: | |
| The Report of the London Zoological Society; | |
| River Survey of the United States; A Court of | |
| Chemical Achievement; The National Academy of | |
| Sciences | 483 |
| Scientific Notes and News | 485 |
| University and Educational Notes | 489 |
| Discussion: | |
| Decay and Regeneration of Radio-luminescence: | |
| Dr. Charles Viol, Glenn D. Kammer, Arthur | |
| L. MILLER. Bauxite and Siderite: Dr. E. N. Lowe. | |
| Chance and Evolution: Dr. John R. Swanton | 489 |
| Scientific Books: | |
| Two Recent Histories of Elementary Mathematics: | |
| Professor G. A. Miller | 491 |
| Special Articles: | |
| Serological Observations on the Relationship of the | |
| Bloods of Man and the Anthropoid Apes: Dr. K. | |
| LANDSTEINER and C. PHILIP MILLER, JR | 492 |
| The American Chemical Society: | |
| Organic Division: Professor Frank C. Whitmore | 493 |
| Science Service | x |
| | |
| COTTRICTS A VIII II. Towns I down at the Alexander | A 3 |

SCIENCE: A Weekly Journal devoted to the Advancement of Science, edited by J. McKeen Cattell and published every Friday by

THE SCIENCE PRESS

Lancaster, Pa. Garrison, N. Y.
New York City: Grand Central Terminal.
Annual Subscription, \$6.00. Single Copies, 15 Cts.

Annual Subscription, \$0.00. Single Copies, 15 Cts. SCIENCE is the official organ of the American Association for the Advancement of Science. Information regarding membership in the association may be secured from the office of the permanent secretary, in the Smithsonian Institution Building, Washington, D. C.

Entered as second-class matter July 18, 1923, at the Post Office at Lancaster, Pa., under the Act of March 3, 1879.

THE WISTAR INSTITUTE OF ANAT-OMY AND BIOLOGY AND ITS ADVISORY BOARD¹

WE have assembled to-day to celebrate the twentieth anniversary of the organization of the advisory board of The Wistar Institute. It devolves upon me to tell you something of the history of The Wistar Institute and of the origin and purpose of its advisory board.

In a sense, this celebration is a family affair, of our board of managers, our local staff, our advisory board and our journal editors, to which have been invited a few colleagues from other laboratories and a few prominent citizens of Philadelphia who are interested in local institutions. Thus we meet as a social group brought together by a common interest and actuated by a sentiment which has grown with twenty years of effort in our field of science.

In a broader sense, this celebration is not especially to show what The Wistar Institute has accomplished, but rather to record the achievements of a method of procedure. Concentrated and coordinated efforts according to a program, might be our slogan.

To the lay citizens who honor us by their presence, we express our appreciation of the privilege of demonstrating what may be accomplished in biological science by cooperative activity.

To the University of Pennsylvania, under the leadership of Dr. William Pepper, a provost of prophetic vision, is due the credit for having organized the first biological research institute in this country.

General Isaac J. Wistar, by his princely gift to anatomical science, made it possible for the university to incorporate this institute under a charter from the Commonwealth of Pennsylvania on an independent foundation and set it apart from other activities of the university in the pursuit of new and original knowledge.

With an appreciation of the results which may be accomplished by independent initiative, the university and General Wistar agreed that the relations which should exist between the mother institution and its offspring should be those of close cooperation while maintaining strict organic independence. This was accomplished by a law requiring the university to choose six of its board of nine managers, while the

¹ Read at the celebration of the twentieth anniversary of the advisory board of The Wistar Institute, April 13, 1925.

OPTICAL INSTRUMENTS

made by

ADAM HILGER, Ltd.

HILGER'S most recent publication—a General Catalogue (October, 1924)—describes their instruments under the following headings:

- Section B Michelson Echelon Diffraction Gratings, Lummer-Gehrcke Parallel Plates, and Apparatus for use with the same.
- Section C Spectrometers and Goniometers for general work.
- Section D Wavelength Spectrometers, including Ultra-Violet Monochromator, and Infra-Red Spectrometer.
- Section E Spectrographs: Quartz, Ultra-Violet, Grating, Vacuum, X-Ray.
- Section **F** Accessories for Spectrometers and Spectrographs, Slits and Eye-pieces for Spectroscopes, Light Sources, Thermopiles, Photographic Plates, Publications.
- Section H Spectrophotometers, Nutting Photometer, Colorimeter, etc.
- Section K Diffraction Gratings and Replicas.
- Section L Micrometers, Spherometers.
- Section M Polarimeters, Spectro-polarimeter, Saccharimeter, Refractometers, Babinet Compensator, Glass Strainviewers, Coker's Photo-Elastic Apparatus.
- Section N Michelson and Fabry & Perot Interferometers, Hilger Interferometers.
- Section O Spectroscopic Apparatus for high resolving power.
- Section P Optical Work (object glasses, prisms, planes, etc.).
- Section R Audiometer.

We have a number of these complete Catalogues for distribution to interested Scientists and Professors, and we can quote prices. It is Hilger's policy to carry a limited stock of some of their more popular instruments, which—but for final inspection—are ready for delivery.

For more than 25 years we have been importing Hilger apparatus for Research and Educational Laboratories throughout the United States, and it is gratifying to know that Hilger's high standard of quality and workmanship has been unimpaired during recent years.

Because of our intimate knowledge of the importation of scientific instruments and our long standing relations with Adam Hilger, Ltd., we can be of definite help to you when in need of Hilger apparatus.

You will find us glad to be of service

JAMES G. BIDDLE

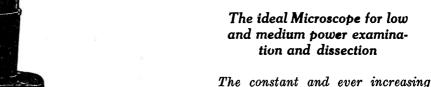
ELECTRICAL AND SCIENTIFIC INSTRUMENTS

1211-13 ARCH STREET

PHILADELPHIA

LEITZ

Binocular Stereo Magnifier



laboratories.

Magnifier."


This equipment has been adopted by leading Educational Institutions for student use in classrooms and

demand for this magnifier is proof of the utility of the "Binocular Stereo

Model "BSM-B"

The "Binocular Stereo Magnifier" offers many attractive features, including: large field of view—long working distance—sharper and clearer images in stereoscopic relief—the image appears in its natural orientation, permitting ease and rapidity in dissection—interchangeable eyepieces offer a variety of magnifications—attractively priced for school and college use.

Write for Pamphlet No. (O) 1060



Stand "BSM-B" No. 22114








AGENTS:

Pacific Coast States: SPINDLER & SAUPPE, 86 Third St., San Francisco, Cal. Canada: J. F. HARTZ CO., Ltd., Teronto, Canada.

Philippine Islands: BOTICA DE SANTA CRUZ, Manila, P. I. Cuba: TEXIDOR CO., Ltd., Habana, Cuba.



When It's a Question of Safety—

Most chemists use PYREX Laboratory Glassware. And why not?—since U. S. Bureau of Standards' tests prove PYREX the strongest ware made. A glass with an exceptionally low coefficient of expansion which minimizes the danger of cracking from heat or cold. Safety for your work in delicate tests—safety for yourself in dangerous tests—PYREX insures both.

Use PYREX Laboratory Glassware Wherever Glassware is Used.

PYREX is a boro-silicate glass containing no metals of the magnesium-zinc-lime group and no heavy metals. It is highly resistant to water, acids, ammonia, phosphoric acid, alkali carbonates, and caustic alkalis. PYREX minimizes breakage from mechanical shock. It does not begin to soften below approximately 750° C., and a PYREX Glass rod heated to 300° C. does not break when plunged

into cold water. The complete PYREX line includes a variety of shapes and vessels to meet every laboratory requirement. Special apparatus will be made from your blue-print or sketch.

PYREX is carried in stock by all reliable dealers in laboratory apparatus throughout the United States. Illustrated Catalog showing entire PYREX Laboratory Glassware line will be mailed upon request.



CORNING GLASS WORKS, Corning, N. Y. Laboratory Glassware Division

World's Largest Makers of Technical Glassware NEW YORK OFFICE, 501 FIFTH AVENUE



