DS3176-3.2



SP8916

5.0/5.5GHz ÷ 16 FIXED MODULUS DIVIDER

(Supersedes September 1993 Edition)

The SP8916 is one of a range of very high speed low power prescalers for professional and military applications. The dividing elements are static D type flip flops and therefore allow operation down to DC if the drive signal is a pulse waveform with fast risetime. The output stage has internal 100 ohm pull up resistors giving a 0.5V p-p output. If required an external 100 ohm resistor can be connected in parallel to give a 50 ohm output.

FEATURES

- Very High Operating Speed
- Operation down to DC with square wave input
- Silicon Technology for low Phase Noise (Typically better than -140dBc/Hz at 1KHz)
- 5V Single Supply Operation
- Low Power Dissipation-340mW (Typ.)
- Specified over the full Military Temperature Range

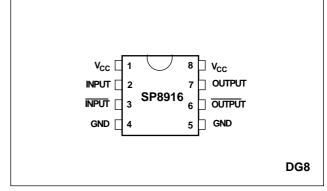


Fig.1 Pin connections - top view

ABSOLUTE MAXIMUM RATINGS

Supply Voltage, V_{CC} 6.5V Storage Temperature -65°C to +150°C Maximum Junction Temperature +175°C Prescaler Input Voltage 2.5Vp-p Operating Temperature KG -55°C to +125°C T_{case} -40°C to +85°C T_{case} IG

ORDERING INFORMATION

SP8916/KG/DG1S SP8916/IG/DG1S SP8916/RG/1CAC (naked die)

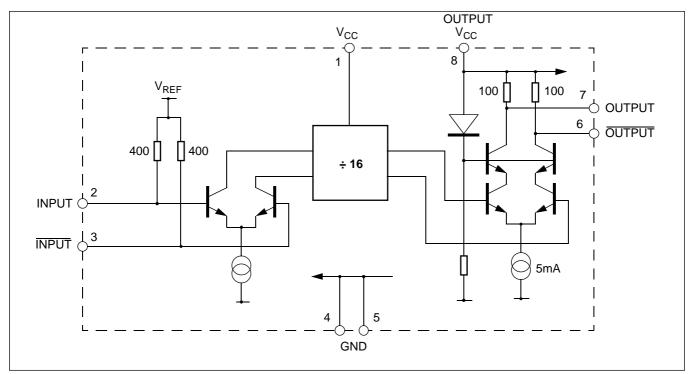


Fig.2 SP8916 block diagram

SP8916

SP8916KG ELECTRICAL CHARACTERISTICS

Guaranteed over the full specified temperature and supply voltage range

Test conditions (unless otherwise stated):

Temperature $T_{case} = -55$ °C and +125°C using thermostream temperature control equipment.

Supply Voltage: $V_{CC} = 4.75V$ and 5.25V

Characteristic	Pin	Value			Unito	Conditions
		Min.	Тур.	Max.	Units	Conditions
Supply current	1, 8	-	68	92	mA	
Input frequency	2, 3	1.0	-	5.0	GHz	RMS sinewave
Input frequency	2, 3	1.0	-	5.5	GHz	RMS sinewave, T _{case} = -55°C & +85°C
Input sensitivity	2, 3	-	-	180	mVrms	fin = 1 & 4.2GHz
Input sensitivity	2, 3	-	-	570	mVrms	fin = 5GHz
Input sensitivity	2, 3	-	-	570	mVrms	fin = 5.5GHz, T _{case} = -55°C & +85°C
Input overload	2, 3	440	-	-	mVrms	fin = 1 & 3GHz
Input overload	2, 3	700	-	-	mVrms	fin = 3.8 & 5GHz
Input overload	2, 3	700	-	-	mVrms	fin = 5.5GHz, T _{case} = -55°C & +85°C
Output voltage	6, 7	-	0.25	-	Vp/p	Into 100 pull up resistor
Output power	6, 7	-18.0	-9.0	-4.0	dBm	fin = 1, 3, 4.2, 5GHz (see note 1)

NOTE 1.

Measured into 50 measuring instrument in parallel with 100 pull up resistor. See Fig.5.

SP8916IG ELECTRICAL CHARACTERISTICS

Guaranteed across the temperature range of $T_{case} = -40^{\circ}\text{C}$ to +85°C, but tested at $T_{amb} = +25^{\circ}\text{C}$ With Supply Voltage: $V_{CC} = 4.75\text{V}$ and 5.25V

Characteristic	Pin	Value			Units	Conditions
		Min.	Тур.	Max.	Units	Conditions
Supply current	1, 8	-	68	95	mA	
Input frequency	2, 3	1.0	-	5.0	GHz	RMS sinewave
Input sensitivity	2, 3	-	-	180	mVrms	fin = 1 & 4.2GHz
Input sensitivity	2, 3	-	-	570	mVrms	fin = 5GHz
Input overload	2, 3	440	-	-	mVrms	fin = 1 & 3.0GHz

The thermal resistances of the DG package are given for guidance only, $_{JA} = 150^{\circ}$ C/W and $_{JC} = 30^{\circ}$ C/W, to assist the decision on the heat sink requirements for the port

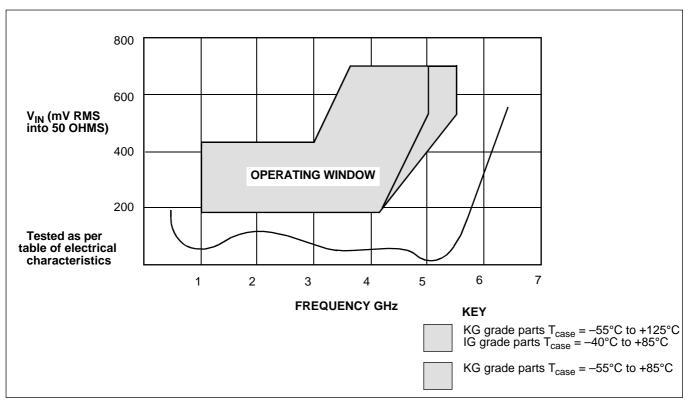


Fig.3 Typical input sensitivity (sine wave drive)

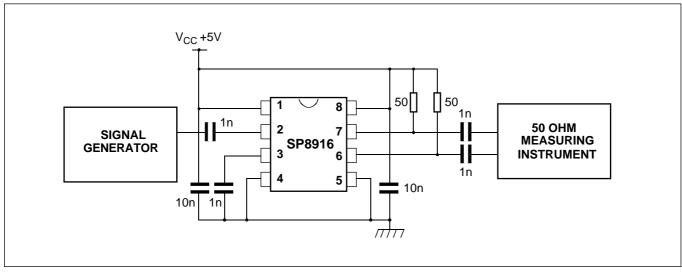


Fig.4 Typical application and test circuit

SP8916

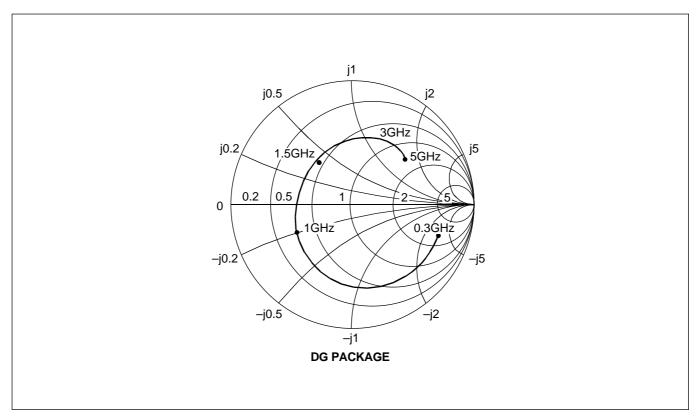
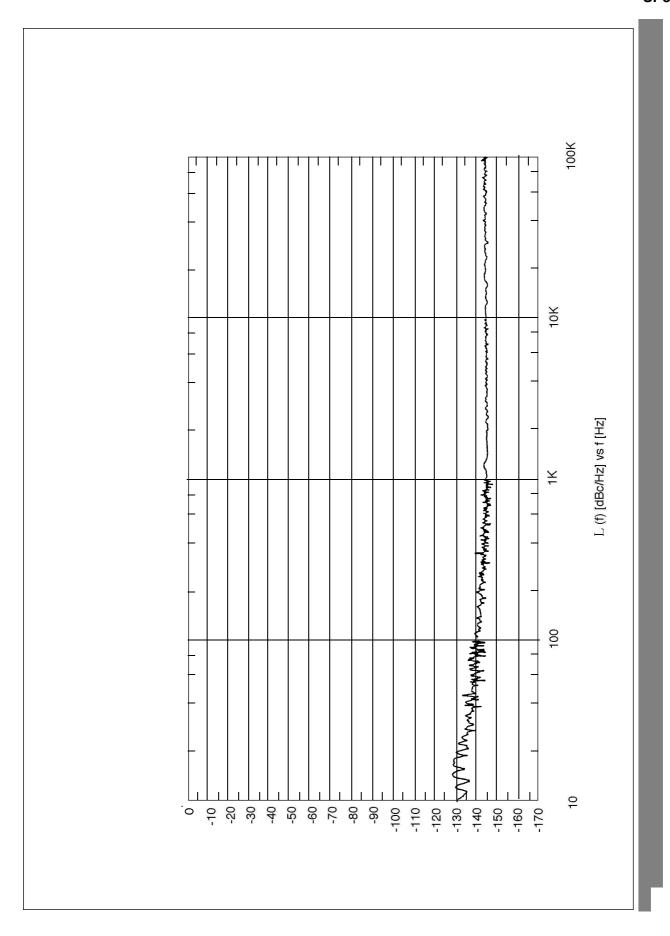


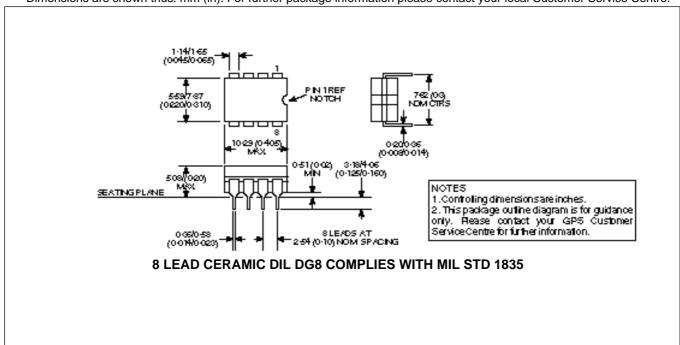
Fig.5 Typical input impedance



SP8916

PACKAGE DETAILS

Dimensions are shown thus: mm (in). For further package information please contact your local Customer Service Centre.





HEADQUARTERS OPERATIONS
GEC PLESSEY SEMICONDUCTORS

Cheney Manor, Swindon, Wiltshire, United Kingdom. SN2 2QW Tel: (01793) 518000 Fax: (01793) 518411

GEC PLESSEY SEMICONDUCTORS

P.O. Box 660017, 1500 Green Hills Road, Scotts Valley, California 95067-0017, United States of America. Tel (408) 438 2900 Fax: (408) 438 5576 CUSTOMER SERVICE CENTRES

- FRANCE & BENELUX Les Ulis Cedex Tel: (1) 69 18 90 00 Fax: (1) 64 46 06 07
- GERMANY Munich Tel: (089) 3609 06-0 Fax: (089) 3609 06-55
- ITALY Milan Tel: (02) 66040867 Fax: (02)66040993
- JAPAN Tokyo Tel: (03) 5276-5501 Fax: (03) 5276-5510
- NORTH AMERICA Scotts Valley, USA Tel: (408) 438 2900 Fax: (408) 438 7023
- SOUTH EAST ASIA Singapore Tel: (65) 3827708 Fax: (65) 3828872
- SWEDEN Stockholm Tel: 46 8 702 97 70 Fax: 46 8 640 47 36
- TAIWAN, ROC Taipei Tel: 886 2 5461260 Fax: 886 2 7190260
- UK, EIRE, DENMARK, FINLAND & NORWAY

Swindon Tel: (01793) 518527/518566 Fax: (01793) 518582

These are supported by Agents and Distributors in major countries worldwide.

© GEC Plessey Semiconductors 1995 Publication No. DS3176 Issue No.3.2 Oct. 1995
TECHNICAL DOCUMENTATION - NOT FOR RESALE. PRINTED IN UNITED KINGDOM

This publication is issued to provide information only which (unless agreed by the Company in writing) may not be used, applied or reproduced for any purpose nor form part of any order or contract nor to be regarded as a representation relating to the products or services concerned. No warranty or guarantee express or implied is made regarding the capability, performance or suitability of any product or service. The Company reserves the right to alter without prior notice the specification, design or price of any product or service. Information concerning possible methods of use is provided as a guide only and does not constitute any guarantee that such methods of use will be satisfactory in a specific piece of equipment. It is the user's responsibility to fully determine the performance and suitability of any equipment using such information and to ensure that any publication or data used is up to date and has not been superseded. These products are not suitable for use in any medical products whose failure to perform may result in significant injury or death to the user. All products and materials are sold and services provided subject to the Company's conditions of sale, which are available on request.