TOSHIBA Transistor Silicon NPN Epitaxial Type

# 2SC5714

High-Speed Switching Applications DC-DC Converter Applications Strobe Applications

- High DC current gain:  $h_{FE} = 400$  to 1000 ( $I_{C} = 0.5$  A)
- Low collector-emitter saturation voltage: VCE (sat) = 0.15 V (max)
- High-speed switching:  $t_f = 90$  ns (typ.)

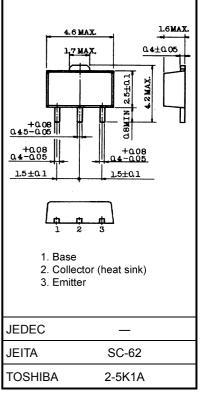
### Maximum Ratings (Ta = 25°C)

Characteristics		Symbol	Rating	Unit	
Collector-base voltage		V <sub>CBO</sub>	40	V	
Collector-emitter voltage		V <sub>CEX</sub>	30	V	
Collector-emitter voltage		V <sub>CEO</sub>	20	V	
Emitter-base voltage		V <sub>EBO</sub>	7	V	
Collector current	DC	IC	4	A	
	Pulse	I <sub>CP</sub>	7		
Base current		ΙΒ	400	mA	
Collector power dissipation	DC	PC	1.0	W	
	t = 10 s	(Note)	2.5		
Junction temperature		Tj	150	°C	
Storage temperature range		T <sub>stg</sub>	-55 to 150	°C	

Note: Mounted on FR4 board (glass epoxy, 1.6 mm thick, Cu area: 645 mm²)

#### **Industrial Applications**

Unit: mm



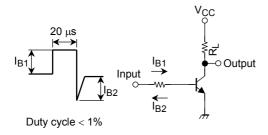
Weight: 0.05 g (typ.)

## **Electrical Characteristics (Ta = 25°C)**

Characteristics		Symbol	Test Condition	Min	Тур.	Max	Unit	
Collector cut-off current		I <sub>CBO</sub>	$V_{CB} = 40 \text{ V}, I_{E} = 0$	_	_	100	nA	
Emitter cut-off current		I <sub>EBO</sub>	$V_{EB} = 7 \text{ V, } I_{C} = 0$	_	_	100	nA	
Collector-emitter breakdown voltage		V (BR) CEO	$I_C = 10 \text{ mA}, I_B = 0$	20	_	_	V	
DC current gain		h <sub>FE</sub> (1)	$V_{CE} = 2 \text{ V}, I_{C} = 0.5 \text{ A}$	400	_	1000		
		h <sub>FE</sub> (2)	V <sub>CE</sub> = 2 V, I <sub>C</sub> = 1.6 A	200	_	_		
Collector-emitter saturation voltage		V <sub>CE (sat)</sub>	$I_C = 1.6 \text{ A}, I_B = 32 \text{ mA}$	_	_	0.15	V	
Base-emitter saturation voltage		V <sub>BE (sat)</sub>	$I_C = 1.6 \text{ A}, I_B = 32 \text{ mA}$	_	_	1.10	V	
Collector output capacitance		C <sub>ob</sub>	$V_{CB} = 10 \text{ V}, I_{E} = 0, f = 1 \text{ MHz}$	_	18	_	pF	
Switching time	Rise time	t <sub>r</sub>	See Figure 1 circuit diagram.	_	100	_		
	Storage time	t <sub>stg</sub>	$V_{CC} \simeq 12 \text{ V}, \text{ R}_{L} = 7.5 \Omega$	_	350	_	ns	
	Fall time	t <sub>f</sub>	$I_{B1} = -I_{B2} = 53.3 \text{ mA}$	_	90	_		

1

# Marking



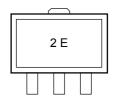
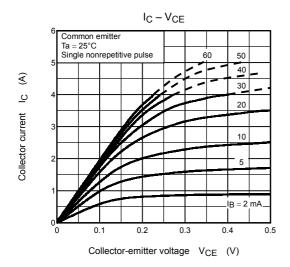
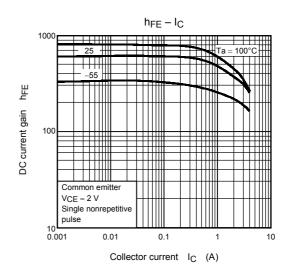
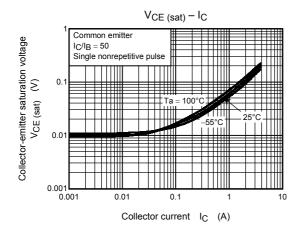
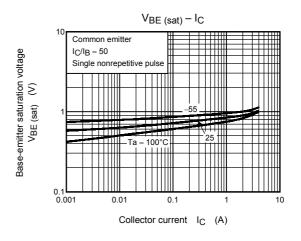


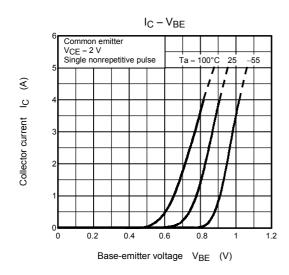
Figure 1 Switching Time Test Circuit & Timing Chart



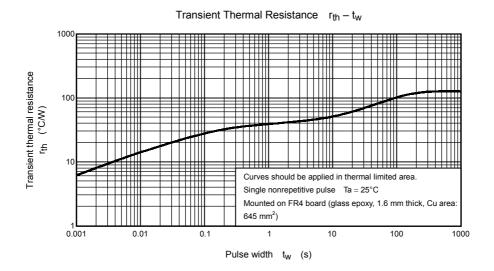









3 2001-12-17





4

#### **RESTRICTIONS ON PRODUCT USE**

000707EAA

- TOSHIBA is continually working to improve the quality and reliability of its products. Nevertheless, semiconductor devices in general can malfunction or fail due to their inherent electrical sensitivity and vulnerability to physical stress. It is the responsibility of the buyer, when utilizing TOSHIBA products, to comply with the standards of safety in making a safe design for the entire system, and to avoid situations in which a malfunction or failure of such TOSHIBA products could cause loss of human life, bodily injury or damage to property.
  In developing your designs, please ensure that TOSHIBA products are used within specified operating ranges as set forth in the most recent TOSHIBA products specifications. Also, please keep in mind the precautions and conditions set forth in the "Handling Guide for Semiconductor Devices," or "TOSHIBA Semiconductor Reliability Handbook" etc..
- The TOSHIBA products listed in this document are intended for usage in general electronics applications (computer, personal equipment, office equipment, measuring equipment, industrial robotics, domestic appliances, etc.). These TOSHIBA products are neither intended nor warranted for usage in equipment that requires extraordinarily high quality and/or reliability or a malfunction or failure of which may cause loss of human life or bodily injury ("Unintended Usage"). Unintended Usage include atomic energy control instruments, airplane or spaceship instruments, transportation instruments, traffic signal instruments, combustion control instruments, medical instruments, all types of safety devices, etc.. Unintended Usage of TOSHIBA products listed in this document shall be made at the customer's own risk.
- The information contained herein is presented only as a guide for the applications of our products. No
  responsibility is assumed by TOSHIBA CORPORATION for any infringements of intellectual property or other
  rights of the third parties which may result from its use. No license is granted by implication or otherwise under
  any intellectual property or other rights of TOSHIBA CORPORATION or others.
- The information contained herein is subject to change without notice.